

# OnGuard Reporting & Dashboards

Powerful visualization that transforms data into actionable insights

## Overview

The OnGuard® Reporting and Dashboards features leverages a modern reporting engine to provide powerful insights that enhance efficiency, safety and security.

Utilizing the rich data within an OnGuard security management system, the OnGuard client offers standard reports that can be viewed, filtered, sorted, exported, shared and printed to meet unique reporting needs. An optional Advanced Reporting license enables personalization of report elements and parameters, including filters and formats, as well as fonts, colors and report titles.

The browser-based OnGuard client complements core OnGuard reporting capabilities, adding sorting, filtering, searching and customization. The client features an intuitive user interface offering flexible scheduling, storing and emailing of reports.

The OnGuard Dashboards feature provides powerful visualization of system, cardholder and alarm data in a variety of graphical formats. With the Advanced Reporting option, dashboards can be customized by changing graph type, rearranging components, applying a style/color theme, or showing/hiding a graph legend. Viewable in the LenelS2™ Console launchpad, Dashboards can be saved to create personalized views of a system and exported in a variety of formats.



## Features & Functionality

#### Functionality included with OnGuard version 8.0 and up:

- OnGuard Reports client includes 20+ standard reports including events, cardholders, access and user transactions
- Browser-based viewing, printing and scheduling of reports
- Complements existing core OnGuard reporting functionality
- Access reports on a variety of platforms including desktop, laptop and tablet
- No client software installation or feature updates required
- Dynamic dashboards, embedded in LenelS2 Console launchpad, offer insights via graphical displays:
  - Default Dashboard personalized view of activity
  - Event Dashboard overview of key events by type and reader
- · Power-scheduling feature automates critical reporting
- Export and share reports or dashboards via eMail, print, or file; supported file formats include Microsoft® Excel®, delimited text, PDF, or HTML
- Customize report content with filtering and sorting

### Functionality included with OnGuard version 8.1 and up:

- OnGuard Reports client includes 50+ standard reports
- Cardholder Dashboard provides key metrics for cardholder and badge administrators
- New "Export View" simplifies data format for better export to spreadsheets and CSV files

#### Functionality included with OnGuard version 8.2 and up:

- Ability to add image files and text notes to reports, when Advanced Reporting Option is present
- Ability to add live filter, navigation, and parameter controls to reports, when Advanced Reporting Option is present



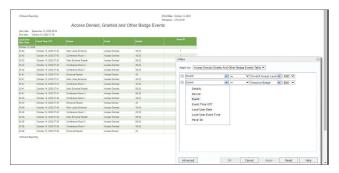
## OnGuard Reporting & Dashboards

## Additional capabilities with OnGuard Advanced Reporting option:

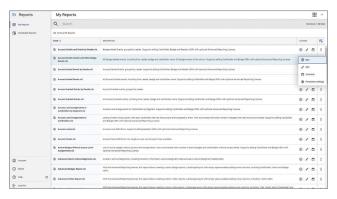
- Customize report layout and content
- Save custom settings to a new default report
- Add additional standard and user-defined fields (UDFs) to many reports
- Modify report columns, fields, fonts and colors
- Customize data grouping, sorting and filtering
- Customize dashboard graph type, components and style/color theme



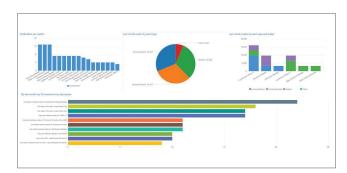
LenelS2 Console launchpad featuring OnGuard Reporting & Dashboard display



Customized Report with filter dialog



OnGuard Reports - list of reports



Customized OnGuard Dashboard feature

## OnGuard Reporting & Dashboards

## Prerequisites for OnGuard Reporting and Dasboards client

- OnGuard system version 8.0 or higher
- Support for OnGuard ES, ADV, PRO, and OnGuard Enterprise (ENT) systems
- OnGuard Advanced Reporting option is licensed on a per OnGuard server/region basis

## **Browser Compatibility**

Browser	Compatible
Google Chrome™	Yes
Microsoft Edge®	Yes
Apple Safari® iOS	Yes
Apple Safari® macOS®	Yes



LenelS2.com

(866) 788-5095

Specifications subject to change without notice.

